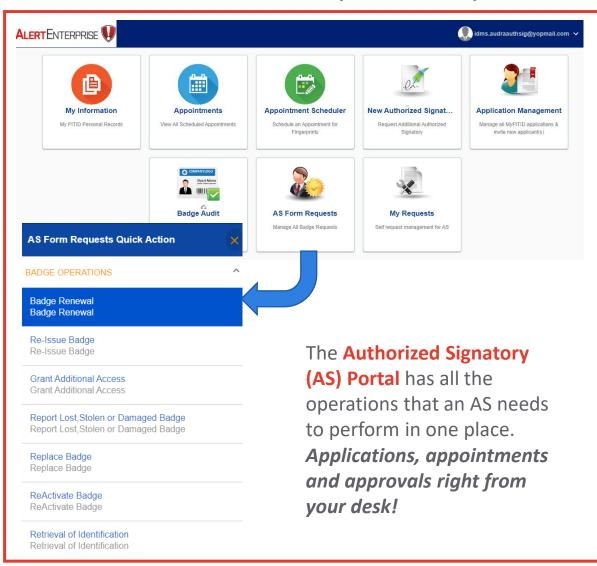


A review of the MyPITID system...



The Badge Holder Portal is even simpler. Fill your badge application out online!




The Access/ID Office can see all information about a badge holder in a single view. No more paper forms and file cabinets! AlertEnterprise! Home Badging Reports Setup Help UserId or employer or first name or last name Billing Transaction Management 72% Completed Close Reject Applicant Profile OLIVER OFFICER ♣ Employment 0 Last name OFFICER Notes (0) Attachments (0) Authorization to Work Date of Birth 12/31/1991 00:00:00 Sponsor COUNTY POLICE-COUNTY Audit History Signature for Biometric IDMS Id TESTIDMS261 Employer/Agency COUNTY POLICE-COUNTY **₩** Bio Metrics & Background Check Training & Screening **Modify User Details** Badge Info **Primary Details** Billing Transaction First Name* OLIVER Last name* OFFICER Incident Management 12/31/1991 Middle Name Date of Birth* Applicant Notes Social Security Number* 345-12-2191 idms.acpdoliver@yopmail.com



...and our beautiful new badges!










New Training Videos

- Training videos were refreshed
- Videos will focus on new badges and areas of airport where employees are allowed to be
- Initial SIDA video for new employees
- SIDA renewal video for existing badged employees



Even the Access/ID Office is Getting a Makeover




 There will be a new layout to the ACAA Access/ID Office

 Each desk will be able to fingerprint, take photos, issue IDs and passes

So, What Do I Need Know?

- How to use the MyPITID online portal instead of paper forms to manage requests related to PIT ID badges, keys, vehicle passes and visitor passes
- How will I learn it?
- 30-minute online learning module assigned through the Learning Management System (LMS) and Drop-In Demo/Q&A Sessions for Authorized Signatories




Important Dates To Remember

- Monday, March 20th All Authorized Signatories will have a video placed into the LMS account regarding IDMS. It is a REQUIREMENT to maintain AS privileges, the video is viewed no later than **Friday April 7**th
- Monday, March 27th All PIT ID badge holders will have a 5-minute video assigned into their LMS account explaining the new badge types in detail
- Weeks of March 27th and April 3rd Drop-in sessions will be available for all Authorized Signatories for MyPITID Q & A
- Friday, April 7th Last fingerprint day before go live
- Wednesday, April 12th Friday, April 14th ID Badge Office CLOSED
- Monday, April 17th MyPITID goes live!

Badge Rollout Timeline

- New badge rollout beginning
 May 1st lasting until August 18th
- Employees updating from April 17th until August 18th will go through standard renewal process
- Replacing older badge with new most cases will be like for like
- AS will receive notification when your group is ready to trade in the old badges for the new badges





What to expect in the coming weeks – Help Us Spread the Word!







- ✓ Posters & One-Pagers
- ✓ Updated Project Website
- ✓ Training Videos
- ✓ Reference Guides
- ✓ News You Need Announcements
- ✓ And more!

